

Transitional styling to fit any office environment. The Freedom Series features a wide range of components. Catalyzed varnish finish, mortise and tenon- groove and tenon construction. Full extension drawers with dovetail construction and a choice of 5 pull options. Four top profile options. All items are available in a choice of 14 walnut, cherry, or maple finishes.

Finishes Available

Walnut


Natural Walnut



Empire Walnut



Espresso



Cherry

Natural Cherry



Collector's Cherry



Maple


Sunrise Maple



Richleigh Walnut



Old World Mahogany



Royal Walnut




Crescent Cherry on Walnut



Amber Cherry



Mocha Cherry



Cinnamon Cherry



Mahogany on Cherry



^{**}The finishes shown on this page have been reproduced as accurately as possible, however, due to the printing process some finishes may vary slightly from the actual finish samples originally photographed. In addition, due to the nature of wood, it is possible that some slight variations in color and grain character may occur naturally (which is the beauty of a natural product). Wood finish chips are available for each of the above finishes if requested (please call customer service).



Options Available

HPL	Matching high pressure laminate substituted for wood top	\$ N/C
	- Call customer service for matching finish selections	
CD	Center Drawer	\$ 402
FF	Change BBF pedestal to F/F	\$ N/C
CPU	Change BBF or FF pedestal to CPU pedestal	\$ 119
	- inside dimensions: 14 3/16"Wx17 13/16"Dx22 3/8"H	
	- hinged door (non-locking), two ventilation slots in back panel and	
	inside end panel grommet	
PNT	Change lateral file or file center pedestal to printer pedestal	\$ 119
	- inside dimensions: 27 ½"Wx17 13/16"Dx22 3/8"H	
	- slide out printer shelf, wall access cut-out in back modesty and	
	inside end panel grommet	
LK	Locking of individual doors, drawers or pedestals (where not standard)	\$ 60
FS	Freestanding units - change from connecting unit (notched) to freestanding unit	\$ 95
GR	Wire mgmt grommet (note location)	\$ 66
WA	Wall access cut-out (modesty panels on bridges, credenzas, desks and returns)	\$ N/C
НВ	Optional half modesty panel on credenza's and returns only	\$ N/C
AHM	Electronic height adjustable mechanism added to worksurface, lifting column,	ontact
	control box, control pendant, with memory settings, motor cable, main power cable, anti-collision dongle. Lower metal lifts and anti-tip brackets. Adjusts from 30"- 44"H	stomer ervice

Warranty and Certification

All products listed are warranted against defects of material and workmanship under normal use and service for a minimum of 10 years from the date of installation (see full warranty information). All products listed are Level 2 BIFMA certified.

Veneer

Veneer on all exposed surfaces is American Black Walnut, Cherry or Maple. Outside surface veneers are book matched to provide proper grain consistency and uniform grain appearance. Drawer fronts are vertical grain cherry, maple or walnut veneers and matched in selected sets to ensure proper veneer balance and uniform grain appearance.

Wood Veneer Tops

1 3/16" thick tops utilizing 3-ply construction with solid cherry, maple or walnut wood band edging, shaped with four edge details. Top cores are high density particle board. Cherry, maple or walnut veneer tops are standard. High pressure laminate tops are optional, with many standard finishes having matching laminate tops available (call customer service for options).

Modesty Panels and End Panels

End panels are 1" thick, 3-ply construction with book matched veneers to provide proper grain consistency and uniform grain appearance. Modesty panels are 3/4" thick, 3-ply construction with book matched veneers to provide proper grain consistency and uniform grain appearance

All veneers are vertical grain cherry, maple or walnut veneers matched to ensure proper veneer balance. Full modesty panels are standard for desk, bridge, and kneespace credenzas with optional half modesty options available.

Drawers

Drawer sides and backs are wood, 7/16" thick. Drawer fronts are 3-ply hardwood construction, 3/4" thick with book matched veneers to provide proper grain consistency and uniform grain appearance. All drawers utilize five sided drawer construction. Drawers are assembled with dovetail construction in all four corners. All desk drawers are grooved for drawer partitions. Drawer bottoms are 7/32" 3-ply hardwood dado construction.

Doors are 3/4" thick 3-ply construction with vertical grain cherry, maple or walnut veneers and matched in selected sets to ensure proper veneer balance and uniform grain appearance. European style hidden hinges are used on all doors. Tempered glass conforming to ASTMC 1048 is used in all glass doors.

Shelves are 3-ply construction with a 1/4" cherry, maple or walnut rim on the front edge. All shelves are full depth of the interior compartment unless specified otherwise. Faces are book matched cherry, maple or walnut veneer. Hutch shelves are cherry, maple or walnut faced on both sides. A minimum of one adjustable or fixed shelf is provided with each cabinet storage unit (see individual unit for details). Adjustable shelves are provided with metal adjustable shelf hardware supports.

Bases

Bases are solid hardwood mitered at all four corners. Base profiles coordinate with the top edge detail shape. Height adjustable

leveling glides are mounted in each corner with a threaded metal insert capped with a nylon glide that is height adjustable to approx. 1 ½" to ensure proper leveling of the unit to varying floor conditions.

Hardware

Drawer Suspensions - File, box, pencil and center drawers utilize steel "A" grade heavy duty metal slides for smooth operation. All pedestal drawers have $100\ \%$ full extension slides. All suspension systems feature positive and cushioned in/out stops. All box, center, and tray drawers are removable without tools and the suspensions are designed to prevent accidental removal.

Locks - All desks and credenzas utilize pedestal locking. Lateral files are keyed as standard and feature central locking with anti-tip drawer interlock systems. Individual pieces are shipped random keyed. Units may be keyed alike upon special request. A minimum of fifty key changes (numbers) are available. Core lock changes are available (contact customer service).

Drawer Pulls - Four drawer pull options are available in either black or nickel finish and one drawer pull option is available in brass (see attached for details). Hinges - European style hidden hinges on all hinged doors.

Wire Management - Black wire management grommets are standard on all returns and bridge work surfaces located in back center of the tops. Black wire management access grommets are standard on all credenzas, hutches, overhead storage units and computer tables located in back panel. Optional additional black wire management grommets, wall access cut-outs, wiring harness and wiring channels along with integrated cable management to conceal power and data cords are also available. Optional data ports accessible at work surface height (see accessories).

Chassis Construction

Construction technique is mortise and tenon, groove and tenon, heavily glue blocked with hardwood cleats for maximum strength.

File drawers use an easily adjustable filing rail system which can be positioned to accommodate front to back or side to side letter or legal filing.

All exposed surfaces are finished with a UV inhibitor catalyzed varnish finish to ensure maximum durability, chemical resistance, color retention and clarity. All exterior surfaces are finished in the following multi-step sequence: sap stain, NGR stain, wash coat, wash coat sand, filler spray, filler wipe, sealer spray, sealer sand, varnish spray, varnish sand, varnish spray. Moisture content for all wooden parts is between 5 - 9% prior to sealing. Drawer interiors and exteriors are UV prefinished with sealer, sealer sand, and varnished. Custom finish matches are available, contact customer service for request.

Top Profile Options K - Knife J - Zulu H - Duet R - Radius **Drawer Pull Options** LB - Bar Black

AB - Arc Black

AN - Arc Nickel

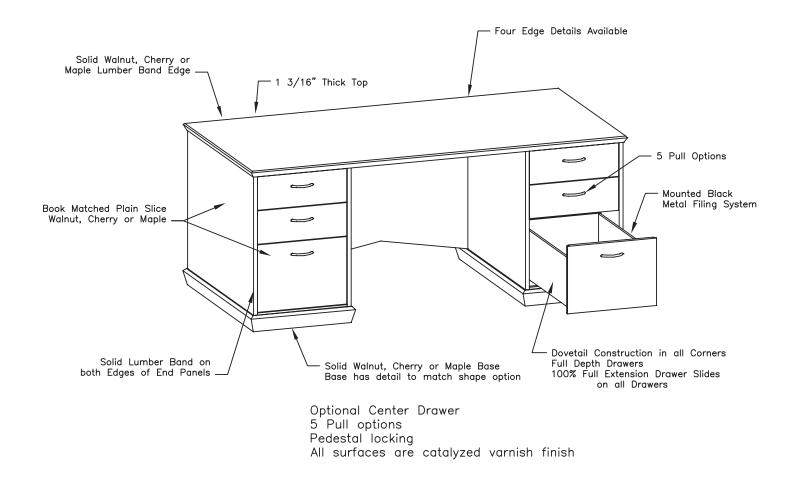






CN - Cresent Nickel

JN - Wave Nickel



Ordering Information

Use the following steps to correctly place your order:

1) Determine the correct model number for the item you are selecting - example:

945FR72 = Double pedestal desk, 36" x 72" x 29"H

2) Determine the proper finish selection for the item - example:

945FR72-OW = Double pedestal desk, 36" x 72" x 30"H, in Old World Mahogany

3) Determine the edge profile you may witsh for the item - example:

945FR72-OW-V = Double pedestal desk, 36" x 72" x 30"H, in Old World Mahogany, with Bevel edge detail

4) Determine any additional options for the item - example:

945FR72-OW-V-AN = Double pedestal desk, 36" x 72" x 30"H, in Old World Mahogany, with Bevel edge detail, with Arc Nickel pulls

		List Price
Double Pedestal Desks	945FK8442 Double pedestal desk with arc conference top, two box/box/file pedestals,	\$5475
	pedestal locking, V cut modesty, 6" center approach side overhang 38" W Kneespace 42" x 84" x 30"H (495 lbs) 945CD36 Optional Center Drawer	\$402
	945FK7242 Double pedestal desk with arc conference top, two box/box/file pedestals, pedestal locking, V cut modesty, 6" center approach side overhang 32" W Kneespace 42" x 72" x 30"H (445 lbs)	\$5218
	945CD30 Optional Center Drawer	\$402
	945FK7236 Double pedestal desk with arc conference top, two box/box/file pedestals, pedestal locking, V cut modesty, 6" approach side overhang 32" W Kneespace	\$5079
	36" x 72" x 30"H (395 lbs) 945CD30 Optional Center Drawer	\$402
	945FR8442 Double pedestal desk with fitted top, two box/box/file pedestals, pedestal locking, V cut modesty 38" W Kneespace	\$5341
	42" x 84" x 30"H (500 lbs) 945CD36 Optional Center Drawer	\$402
	945FR7236 Double pedestal desk with fitted top, two box/box/file pedestals, pedestal locking, V cut modesty 32" W Kneespace	\$5004
	36" x 72" x 30"H (430 lbs) 945CD30 Optional Center Drawer	\$402
	945FR7230 Double pedestal desk with fitted top, two box/box/file pedestals, pedestal locking, V cut modesty 32" W Kneespace	\$4832
	30" x 72" x 30"H (345 lbs) 945CD30 Optional Center Drawer	\$402
	945FR66 Double pedestal desk with fitted top, two box/box/file pedestals, pedestal locking, V cut modesty	\$4683
	32" W Kneespace 30" x 66" x 30"H (335 lbs) 945CD30 Optional Center Drawer	\$402
	945FR60 Double pedestal desk with fitted top, two box/box/file pedestals, pedestal locking, V cut modesty	\$4521
	26" W Kneespace 30" x 60" x 30"H (325 lbs) 945CD24 Optional Center Drawer	\$402

		List Price
Credenzas		
	945DC84-4 Credenza with hinged door storage, two box/box/file pedestals (locking), hinged door storage area (non-locking) with one adjustable shelf, wire mgmt grommet in back panel 20" x 84" x 30"H (310 lbs) Optional locking doors (LK) add \$60 list 945DC84-4-24 - 24" x 84" x 30"H	\$5651 \$6146
	945DC72-4 Credenza with hinged door storage, two box/box/file pedestals (locking), hinged door storage area (non-locking) with one adjustable shelf, wire mgmt grommet in back panel 20" x 72" x 30"H (285 lbs) Optional locking doors (LK) add \$60 list	\$5252
	945DC72-4-24 - 24" x 72" x 30"H	\$5676
	945DC66-4 Credenza with hinged door storage, two box/box/file pedestals (locking), hinged door storage area (non-locking) with one adjustable shelf, wire mgmt grommet in back panel 20" x 66" x 30"H (255 lbs)	\$5110
	Optional locking doors (LK) add \$60 list 945DC66-4-24 - 24" x 66" x 30"H	\$5499
	945DC60-4 Credenza with hinged door storage, two box/box/file pedestals (locking), hinged door storage area (non-locking) with one adjustable shelf, wire mgmt grommet in back panel 20" x 60" x 30"H (225 lbs)	\$4939
	Optional locking doors (LK) add \$60 list 945DC60-4-24 - 24" x 60" x 30"H	\$5292
	945DC84-3 Credenza with kneespace, two box/box/file pedestals (locking), wire mgmt grommet in back panel 40" W kneespace 20" x 84" x 30"H (265 lbs)	\$4853
	945DC84-3-24 - 24" x 84" x 30"H	\$5348
	945DC72-3 Credenza with kneespace, two box/box/file pedestals (locking), wire mgmt grommet in back panel 40" W kneespace	\$4595
	20" x 72" x 30"H (255 lbs) 945DC72-3-24 - 24" x 72" x 30"H	\$5020
	945DC66-3 Credenza with kneespace, two box/box/file pedestals (locking), wire mgmt grommet in back panel 34" W kneespace	\$4329
	20" x 66" x 30"H (245 lbs) 945DC66-3-24 - 24" x 66" x 30"H	\$4718
	945DC60-3 Credenza with kneespace, two box/box/file pedestals (locking), wire mgmt grommet in back panel 28" W kneespace	\$4115
	20" x 60" x 30"H (235 lbs) 945DC60-3-24 - 24" x 60" x 30"H	\$4468

		List Price
Storage Units		
	945LF4V Four drawer vertical lateral file, legal or letter cross filing, central locking	\$4337
	20" x 33 3/4" x 54"H (250 lbs) 945LF4V-24 - 24" x 33 3/4" x 54"H	\$4602
	945LF3 Three drawer vertical lateral file, legal or letter cross filing, central locking 20" x 33 3/4" x 42"H (230 lbs)	\$3686
	945LF3-24 - 24" 20" x 33 3/4" x 42"H	\$3951
	945LF2_ Two drawer lateral file, legal or letter cross filing, central locking 20" x 33 3/4" x 30"H (160 lbs)	\$2698
	945LF2-24 - 24" x 33 3/4" x 30"H	\$2963
	945FC5BC Open storage/file credenza, left and right file/file pedestal (locking), center - top open storage area, bottom - lateral file (locking), legal or letter filing, wire mgmt grommet in back panel	\$4069
	20" x 72" x 30"H (340 lbs) 945FC5BC-24 - 24" x 72" x 30"H	\$4394
	945LF4-72 Four drawer lateral file credenza, legal or letter cross filing, central locking 20" x 72" x 30"H (235 lbs)	\$4650
	945LF4-72-24 - 24" x 72" x 30"H	\$4975
	945LF4-66 Four drawer lateral file credenza, legal or letter cross filing, central locking 20" x 66" x 30"H (215 lbs)	\$4440
	945LF4-66-24 - 24" x 66" x 30"H	\$4765
	945LF4-60 Four drawer lateral file credenza, legal or letter cross filing, central locking	\$4264
	20" x 60" x 30"H (195 lbs) 945LF4-60-24 - 24" x 60" x 30"H	\$4589
	945SC-72 Four door hinged door credenza (non-locking), one adjustable shelf per section 20" x 72" x 30"H (300 lbs)	\$3915
	Optional locking doors (LK) - add \$119 list 945SC-72-24 - 24" x 72" x 30"H	\$4209
	945SC-66 Four door hinged door credenza (non-locking), one adjustable shelf per section 20" x 66" x 30"H (260 lbs)	\$3733
	Optional locking doors (LK) - add \$119 list 945SC-66-24 - 24" x 66" x 30"H	\$4027
	945SC-60 Four door hinged door credenza (non-locking), one adjustable shelf per section 20" x 60" x 30"H (200 lbs)	\$3550
	Optional locking doors (LK) - add \$119 list 945SC-60-24 - 24" x 60" x 30"H	\$3845
	945SC-33 Two door hinged door cabinet (non-locking), one adjustable shelf 20" x 33 3/4" x 30"H (125 lbs)	\$1910
	Optional locking doors (LK) add \$60 list 945SC-33-24 - 24" x 33 3/4" x 30"H	\$2205

		List Price
Storage Units		
	945WC69 Wardrobe, left side clothing carrier, right side four adjustable shelves, non-locking 20" x 36" x 69"H (265 lbs) Optional locking doors (LK) add \$60 list Optional full wardrobe - full coat rod (FULL) - N/C 945WC69-24 - 24" x 36" x 69"H	\$5510 \$5775
	945WC6918L_ hinged left (shown) 945WC6918R_ hinged right Single unit wardrobe, top shelf, coat rod, non-locking left or right hinged door 20" x 18" x 69"H (165 lbs) Optional locking doors (LK) add \$60 list	\$4278
	945WC6918L-24 - 24" x 18" x 69"H 945WC6918R-24 - 24" x 18" x 69"H	\$4514
	945WSFFL left hand wardrobe 945WSFFR right hand wardrobe (shown) Utility cabinet, wardrobe unit with hinged door (non-locking), top shelf, coat rod, file/file pedestal - (locking), hinged door storage area (non-locking) with two adjustable shelves - top 20" x 36" x 69"H (175 lbs)	\$5430 bottom
	Optional locking doors (LK2) add \$119 list 945WSFFL-24 - 24" x 36" x 69"H 945WSFFR-24 - 24" x 36" x 69"H	\$5696
	945SCFF6918L_ hinged left (shown) 945SCFF6918R_ hinged right Utility cabinet, file/file pedestal - bottom (locking), hinged door storage area (non-locking) with two adjustable shelves - top 20" x 18" x 69"H (175 lbs)	\$4423
	Optional locking doors (LK) add \$60 list 945SCFF6918L-24 - 24" x 18" x 69"H 945SCFF6918R-24 - 24" x 18" x 69"H	\$4755
	945SC69 Storage cabinet, hinged doors (non-locking), four adjustable shelves 20" x 36" x 69"H (265 lbs)	\$5238
	Optional locking doors (LK) add \$60 list 945SC69-24 - 24" x 36" x 69"H	\$5503
	945SC6918L_ hinged left (shown) 945SC6918R_ hinged right Storage cabinet, non-locking left or right hinged door, four adjustable shelves	\$4283
	20" x 18" x 69"H (175 lbs) Optional locking doors (LK) add \$60 list 945SC6918L-24 - 24" x 18" x 69"H 945SC6918R-24 - 24" x 18" x 69"H	\$4519
	945LF/BCW Storage cabinet / Lateral file, upper hinged door storage (non-locking) with two adjustable shelves, bottom - two lateral file drawers (locking), legal or letter filing 20" x 36" x 69"H (310 lbs)	\$5821
	Optional locking doors (LK) add \$60 list 945LF/BCW-24 - 24" x 36" x 69"H	\$6087

List Price

Computer Desk Workstations - Single Pedestal Desks

945ECWS8442R__

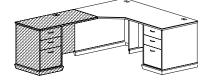
\$4543

Executive single pedestal computer desk (RH) with fitted top, box/box/file pedestal (locking), 42" corner unit, V cut modesty, two wire mgmt grommets in top 30"- 42" x 84" x 30"H (375 lbs)

945ECWS7242R__

\$4245

Executive single pedestal computer desk (RH) with fitted top, box/box/file pedestal (locking), 42" corner unit, V cut modesty, two wire mgmt grommets in top 30"- 42" x 72" x 30"H (340 lbs)



945ECWS7236R_ _

\$4040

Executive single pedestal computer desk (RH) with fitted top, box/box/file pedestal (locking), 36° corner unit, V cut modesty, two wire mgmt grommets in top 24°- 36° x 72° x 30°H (283 lbs)

945ECWS6636R_

\$3879

Executive single pedestal computer desk (RH) with fitted top, box/box/file pedestal (locking), 36" corner unit, V cut modesty, two wire mgmt grommets in top 24"- 36" x 66" x 30"H (260 lbs)



945ECWSP76R_

\$3350

P-Top computer desk (RH), 36" diameter end, with 4" diameter black metal base, 42" corner unit, one wire mgmt grommet in top (left) 30"-42" x 76" x 30"H (330 lbs)



945ECWSB76R

\$3023

Bullet top computer desk (RH), 30" diameter end, with 4" diameter black metal base, 42" corner unit, one wire mgmt grommet in top (left) $30"-42" \times 76" \times 30"H$ (330 lbs)

		List Price
Computer Desk Workstations - Ex	945ERL72FCCU Executive height file center computer return (LH), file center pedestal (locking), two box, one file drawer top, one lateral file drawer bottom, one wire mgmt grommet, 38 7/8" W kneespace 24" x 72" x 30"H (250 lbs)	\$3298
	945ERL60FCCU Executive height file center computer return (LH), file center pedestal (locking), two box, one file drawer top, one lateral file drawer bottom, one wire mgmt grommet, 26 7/8" W kneespace 24" x 60" x 30"H (195 lbs)	\$3164
	945ERL54FCCU Executive height file center computer return (LH), file center pedestal (locking), two box, one file drawer top, one lateral file drawer bottom, one wire mgmt grommet, 20 7/8"W kneespace 24" x 54" x 30"H (180 lbs)	\$3030
	945ERL72LFCU Executive height lateral file computer return (LH), two lateral file drawers (locking), one wire mgmt grommet, 38 7/8"W kneespace 24" x 72" x 30"H (250 lbs)	\$3193
	945ERL60LFCU Executive height lateral file computer return (LH), two lateral file drawers (locking), one wire mgmt grommet, 26 7/8"W kneespace 24" x 60" x 30"H (195 lbs)	\$3059
	945ERL54LFCU Executive height lateral file computer return (LH), two lateral file drawers (locking), one wire mgmt grommet, 20 7/8"W kneespace 24" x 54" x 30"H (180 lbs)	\$2925
	945ERL72CU Executive height computer return (LH), box/box/file pedestal (locking), 1/2 support panel on connection end, one wire mgmt grommet, 54"W kneespace 24" x 72" x 30"H (225 lbs)	\$2979
	945ERL48CU Executive height computer return (LH), box/box/file pedestal (locking), one wire mgmt grommet, 31"W kneespace 24" x 48" x 30"H (160 lbs)	\$2578
	945ERL42CU Executive height computer return (LH), box/box/file pedestal (locking), one wire mgmt grommet, 25"W kneespace 24" x 42" x 30"H (130 lbs)	\$2486
	945ERL36CU Executive height computer return (LH), box/box/file pedestal (locking), one wire mgmt grommet, 19"W kneespace 24" x 36" x 30"H (120 lbs)	\$2352

List Price

Computer Desk Workstations - Single Pedestal Desks

945ECWS8442L__

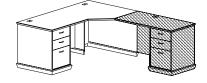
\$4543

Executive single pedestal computer desk (LH) with fitted top, box/box/file pedestal (locking), 42" corner unit, V cut modesty, two wire mgmt grommets in top 30"- 42" x 84" x 30"H (375 lbs)

945ECWS7242L__

\$4245

Executive single pedestal computer desk (LH) with fitted top, box/box/file pedestal (locking), 42" corner unit, V cut modesty, two wire mgmt grommets in top 30"- 42" x 72" x 30"H (340 lbs)



945ECWS7236L_ _ \$4040

Executive single pedestal computer desk (LH) with fitted top, box/box/file pedestal (locking), 36" corner unit, V cut modesty, two wire mgmt grommets in top 24"- 36" x 72" x 30"H (283 lbs)

945ECWS6636L__

\$3879

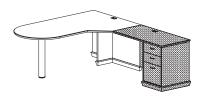
Executive single pedestal computer desk (LH) with fitted top, box/box/file pedestal (locking), 36" corner unit, V cut modesty, two wire mgmt grommets in top 24"- 36" x 66" x 30"H (260 lbs)



945ECWSP76L_

\$3350

P-Top computer desk (LH), 36" diameter end, with 4" diameter black metal base, 42" corner unit, one wire mgmt grommet in top (right) 30"-42" x 76" x 30"H (330 lbs)



945ECWSB76L

\$3023

Bullet top computer desk (LH), 30" diameter end, with 4" diameter black metal base, 42" corner unit, one wire mgmt grommet in top (right) 30"-42" x 76" x 30"H (330 lbs)

		List Price
Computer Desk Workstations - E	945ERR72FCCU Executive height file center computer return (RH), file center pedestal (locking), two box, one file drawer top, one lateral file drawer bottom, one wire mgmt grommet, 38 7/8"W kneespace 24" x 72" x 30"H (250 lbs)	\$3298
	945ERR60FCCU Executive height file center computer return (RH), file center pedestal (locking), two box, one file drawer top, one lateral file drawer bottom, one wire mgmt grommet, 26 7/8"W kneespace 24" x 60" x 30"H (195 lbs)	\$3164
	945ERR54FCCU Executive height file center computer return (RH), file center pedestal (locking), two box, one file drawer top, one lateral file drawer bottom, one wire mgmt grommet, 20 7/8"W kneespace 24" x 54" x 30"H (180 lbs)	\$3030
	945ERR72LFCU Executive height lateral file computer return (RH), two lateral file drawers (locking), one wire mgmt grommet, 38 7/8"W kneespace 24" x 72" x 30"H (250 lbs)	\$3193
	945ERR60LFCU Executive height lateral file computer return (RH), two lateral file drawers (locking), one wire mgmt grommet, 26 7/8"W kneespace 24" x 60" x 30"H (195 lbs)	\$3059
	945ERR54LFCU Executive height lateral file computer return (RH), two lateral file drawers (locking), one wire mgmt grommet, 20 7/8"W kneespace 24" x 54" x 30"H (180 lbs)	\$2925
	945ERR72CU Executive height computer return (RH), box/box/file pedestal (locking), 1/2 support panel on connection end, one wire mgmt grommet, 54"W kneespace 24" x 72" x 30"H (225 lbs)	\$2979
	945ERR48CU Executive height computer return (RH), box/box/file pedestal (locking), one wire mgmt grommet, 31"W kneespace 24" x 48" x 30"H (160 lbs)	\$2578
	945ERR42CU Executive height computer return (RH), box/box/file pedestal (locking), one wire mgmt grommet, 25"W kneespace 24" x 42" x 30"H (140 lbs)	\$2486
	945ERR36CU Executive height computer return (RH), box/box/file pedestal (locking), one wire mgmt grommet, 19"W kneespace 24" x 36" x 30"H (120 lbs)	\$2352

		List Pric
Executive Workstations - Single Per	P45KSPR84 Executive single pedestal desk (RH) with arc conference top, box/box/file pedestal (locking), V cut modesty, 6" center overhang 42" x 84" x 30"H (350 lbs)	\$4618
	945KSPR72 Executive single pedestal desk (RH) with arc conference top, box/box/file pedestal (locking), V cut modesty, 6" center overhang 42" x 72" x 30"H (325 lbs)	\$4184
	945KSPR7236 Executive single pedestal desk (RH) with arc conference top, box/box/file pedestal (locking), V cut modesty, 6" center overhang 36" x 72" x 30"H (310 lbs)	\$4050
	945SPR84 Executive single pedestal desk (RH), box/box/file pedestal (locking), V cut modesty 42" x 84" x 30"H (350 lbs)	\$4275
	945SPR72 Executive single pedestal desk (RH), box/box/file pedestal (locking), V cut modesty 36" x 72" x 30"H (330 lbs)	\$3991
	945SPR7230 Executive single pedestal desk (RH), box/box/file pedestal (locking), V cut modesty 30" x 72" x 30"H (300 lbs)	\$3868
	945SPR6636 Executive single pedestal desk (RH), box/box/file pedestal (locking), V cut modesty 36" x 66" x 30"H (290 lbs)	\$3793
	945SPR66 Executive single pedestal desk (RH), box/box/file pedestal (locking), V cut modesty 30" x 66" x 30"H (275 lbs)	\$3643
	945SPR60 Executive single pedestal desk (RH) with fitted top, box/box/file pedestal (locking), V cut modesty 10"w pedestal accommodates side-to-side letter or legal filing only If freestanding option is ordered, pedestal will be letter width 30" x 60" x 30"H (250 lbs)	\$3530
	945WSP72R_ P-Top desk (RH), 42" diameter end, with 4" pedestal leg 36"-42" x 72" x 30"H (170 lbs)	\$3151
	945WSB7236R_ Bullet top desk (RH), 36" diameter end, with 4"pedestal leg 36" x 72" x 30"H (170 lbs)	\$2520

		List Price
Executive Workstations - Executive	P45ERL72FC Executive height file center return (LH), file center pedestal (locking), two box, one file drawer top, one lateral file drawer bottom, one wire mgmt grommet, 38 7/8"W kneespace 24" x 72" x 30"H (250 lbs)	\$3298
	945ERL60FC Executive height file center return (LH), file center pedestal (locking), two box, one file drawer top, one lateral file drawer bottom, one wire mgmt grommet, 26 7/8"W kneespace 24" x 60" x 30"H (195 lbs)	\$3164
	945ERL54FC Executive height file center return (LH), file center pedestal (locking), two box, one file drawer top, one lateral file drawer bottom, one wire mgmt grommet, 20 7/8"W kneespace 24" x 54" x 30"H (180 lbs)	\$3030
	945ERL72LF Executive height lateral file return (LH), two lateral file drawers (locking), one wire mgmt grommet, 38 7/8"W kneespace 24" x 72" x 30"H (250 lbs)	\$3193
	945ERL60LF Executive height lateral file return (LH), two lateral file drawers (locking), one wire mgmt grommet, 26 7/8"W kneespace 24" x 60" x 30"H (195 lbs)	\$3059
	945ERL54LF Executive height lateral file return (LH), two lateral file drawers (locking), one wire mgmt grommet, 20 7/8"W kneespace 24" x 54" x 30"H (180 lbs)	\$2925
	945ERL72 Executive height return (LH), box/box/file pedestal (locking), 1/2 support panel on connection end, one wire mgmt grommet, 54"W kneespace 24" x 72" x 30"H (225 lbs)	\$2979
	945ERL48 Executive height return (LH), box/box/file pedestal (locking), one wire mgmt grommet, 31"W kneespace 24" x 48" x 30"H (150 lbs)	\$2578
	945ERL42 Executive height return (LH), box/box/file pedestal (locking), one wire mgmt grommet, 25"W kneespace 24" x 42" x 30"H (150 lbs)	\$2486
	945ERL36 Executive height return (LH), box/box/file pedestal (locking), one wire mgmt grommet, 19"W kneespace 24" x 36" x 30"H (120 lbs)	\$2352

		List Price
Executive Workstations - Single Per	destal Desks 945KSPL84 Executive single pedestal desk (LH) with arc conference top, box/box/file pedestal (locking), V cut modesty, 6" center overhang 42" x 84" x 30"H (350 lbs)	\$4618
	945KSPL72 Executive single pedestal desk (LH) with arc conference top, box/box/file pedestal (locking), V cut modesty, 6" center overhang 42" x 72" x 30"H (325 lbs)	\$4184
	945KSPL7236 Executive single pedestal desk (LH) with arc conference top, box/box/file pedestal (locking), V cut modesty, 6" center overhang 36" x 72" x 30"H (310 lbs)	\$4050
	945SPL84 Executive single pedestal desk (LH), box/box/file pedestal (locking), V cut modesty 42" x 84" x 30"H (350 lbs)	\$4275
	945SPL72 Executive single pedestal desk (LH), box/box/file pedestal (locking), V cut modesty 36" x 72" x 30"H (330 lbs)	\$3991
	945SPL7230 Executive single pedestal desk (LH), box/box/file pedestal (locking), V cut modesty 30" x 72" x 30"H (300 lbs)	\$3868
	945SPL6636 Executive single pedestal desk (LH), box/box/file pedestal (locking), V cut modesty 36" x 66" x 30"H (290 lbs)	\$3793
	945SPL66 Executive single pedestal desk (LH), box/box/file pedestal (locking), V cut modesty 30" x 66" x 30"H (275 lbs)	\$3643
	945SPL60 Executive single pedestal desk (LH) with fitted top, box/box/file pedestal (locking), V cut modesty 10"w pedestal accommodates side-to-side letter or legal filing only If freestanding option is ordered, pedestal will be letter width 30" x 60" x 30"H (250 lbs)	\$3530
	945WSP72L _ P-Top desk (LH), 42" diameter end, with 4" pedestal leg 36"-42" x 72" x 30"H (170 lbs)	\$3151
	945WSB7236L_ Bullet top desk (LH), 36" diameter end, with 4"pedestal leg 36" x 72" x 30"H (170 lbs)	\$2520

		List Price
Executive Workstations - Executiv	945ERR72FC Executive height file center return (RH), file center pedestal (locking), two box, one file drawer top, one lateral file drawer bottom, one wire mgmt grommet, 38 7/8"W kneespace 24" x 72" x 30"H (250 lbs)	\$3298
	945ERR60FC Executive height file center return (RH), file center pedestal (locking), two box, one file drawer top, one lateral file drawer bottom, one wire mgmt grommet, 26 7/8"W kneespace 24" x 60" x 30"H (195 lbs)	\$3164
	945ERR54FC Executive height file center return (RH), file center pedestal (locking), two box, one file drawer top, one lateral file drawer bottom, one wire mgmt grommet, 20 7/8"W kneespace 24" x 54" x 30"H (180 lbs)	\$3030
	945ERR72LF Executive height lateral file return (RH), two lateral file drawers (locking), one wire mgmt grommet, 38 7/8"W kneespace 24" x 72" x 30"H (250 lbs)	\$3193
	945ERR60LF Executive height lateral file return (RH), two lateral file drawers (locking), one wire mgmt grommet, 26 7/8"W kneespace 24" x 60" x 30"H (195 lbs)	\$3059
	945ERR54LF Executive height lateral file return (RH), two lateral file drawers (locking), one wire mgmt grommet, 20 7/8"W kneespace 24" x 54" x 30"H (180 lbs)	\$2925
	945ERR72 Executive height return (RH), box/box/file pedestal (locking), 1/2 support panel on connection end, one wire mgmt grommet, 54"W kneespace 24" x 72" x 30"H (225 lbs)	\$2979
	945ERR48 Executive height return (RH), box/box/file pedestal (locking), one wire mgmt grommet, 31"W kneespace 24" x 48" x 30"H (150 lbs)	\$2578
	945ERR42 Executive height return (RH), box/box/file pedestal (locking), one wire mgmt grommet, 25"W kneespace 24" x 42" x 30"H (150 lbs)	\$2486
	945ERR36 Executive height return (RH), box/box/file pedestal (locking), one wire mgmt grommet, 19"W kneespace 24" x 36" x 30"H (120 lbs)	\$2352

List Price

Computer Desk U Workstations - Single Pedestal Desks

945ECWS8442R_ _

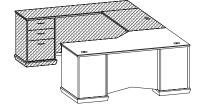
\$4543

Executive single pedestal computer desk (RH) with fitted top, box/box/file pedestal (locking), 42" corner unit, V cut modesty, two wire mgmt grommets in top 30"- 42" x 84" x 30"H (375 lbs)

945ECWS7242R_ _

\$4245

Executive single pedestal computer desk (RH) with fitted top, box/box/file pedestal (locking), 42" corner unit, V cut modesty, two wire mgmt grommets in top 30"- 42" x 72" x 30"H (340 lbs)



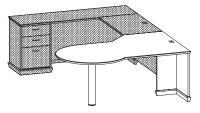
945ECWS7236R__ \$4040

Executive single pedestal computer desk (RH) with fitted top, box/box/file pedestal (locking), 36" corner unit, V cut modesty, two wire mgmt grommets in top 30"- 42" x 72" x 30"H (283 lbs)

945ECWS6636R_

\$3879

Executive single pedestal computer desk (RH), with fitted top, box/box/file pedestal (locking), 36° corner unit, V cut modesty, two wire mgmt grommets in top 24°- 36° x 66° x 30°H (260 lbs)

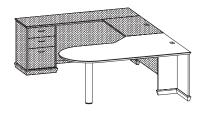


945ECWSP76R_ _

\$3350

P-Top computer desk (RH), 36" diameter end, with 4" pedestal leg, 42" corner unit, one wire mgmt grommet in top (left) 30"-42" x 76" x 30"H (330 lbs)





945ECWSB76R

\$3023

Bullet top computer desk (RH), 30" diameter end, with 4" pedestal leg, 42" corner unit, one wire mgmt grommet in top (left)

30"-42" x 76" x 30"H (330 lbs)

		List Price
Computer Desk U Workstations	- Connecting Bridges 945WS42R_	\$1617
	Executive height corner bridge (RH), one computer grommet 24" x 42" x 30"H (95 lbs)	
	945WS36R _ Executive height corner bridge (RH), one computer grommet 24" x 36" x 30"H (80 lbs)	\$1602
Computer Desk U Workstations	- Single Pedestal Credenzas	
	945DCSPL84FC Single pedestal file center credenza (LH), file center pedestal (locking), two box, one file drawer top, one lateral file drawer bottom, one wire mgmt grommet, 27"W kneespace 20" x 84" x 30"H (320 lbs)	\$4262
	945DCSPL84FC-24 - 24" x 84" x 30"H	\$4722
	945DCSPL72FC Single pedestal file center credenza (LH), file center pedestal (locking), two box, one file drawer top, one lateral file drawer bottom, one wire mgmt grommet, 15"W kneespace 20" x 72" x 30"H (260 lbs)	\$3919
	945DCSPL72FC-24 - 24" x 72" x 30"H	\$4344
	945DCSPL66FC Single pedestal file center credenza (LH), file center pedestal (locking), two box, one file drawer top, one lateral file drawer bottom, one wire mgmt grommet, 9"W kneespace	\$3722
	20" x 66" x 30"H (215 lbs) 945DCSPL66FC-24 - 24" x 66" x 30"H	\$4111
	945DCSPL84LF Single pedestal lateral file credenza (LH), two lateral file drawers (locking), legal or letter filing, one wire mgmt grommet in back panel, 27"W kneespace 20" x 84" x 30"H (320 lbs)	\$4157
	945DCSPL84LF-24 - 24" x 84" x 30"H	\$4617
	945DCSPL72LF Single pedestal lateral file credenza (LH), two lateral file drawers (locking), legal or letter filing, one wire mgmt grommet in back panel, 15"W kneespace 20" x 72" x 30"H (260 lbs)	\$3814
	945DCSPL72LF-24 - 24" x 72" x 30"H	\$4238
	945DCSPL66LF Single pedestal lateral file credenza (LH), two lateral file drawers (locking), legal or letter filing, one wire mgmt grommet in back panel, 9"W kneespace	\$3617
	20" x 66" x 30"H (215 lbs) 945DCSPL66LF-24 - 24" x 66" x 30"H	\$4006
	945DCSPL72 Single pedestal credenza (LH), box/box/file pedestal (locking), one wire mgmt grommet in back panel, 55"W kneespace	\$3671
	20" x 72" x 30"H (220 lbs)	
	945DCSPL72-24 - 24" x 72" x 30"H	\$4095
	945DCSPL66 Single pedestal credenza (LH), box/box/file pedestal (locking), one wire mgmt grommet in back panel, 49"W kneespace 20" x 66" x 30"H (205 lbs)	\$3493
	945DCSPL66-24 - 24" x 66" x 30"H	\$3882
	945DCSPL60 Single pedestal credenza (LH), box/box/file pedestal (locking), one wire mgmt grommet in back panel, 43"W kneespace 20" x 60" x 30"H (195 lbs)	\$3311
	945DCSPL60-24 - 24" x 60" x 30"H	\$3664

List Price

Computer Desk U Workstations - Single Pedestal Desks

945ECWS8442L__

\$4543

\$4245

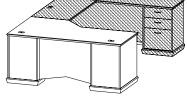
\$4040

Executive single pedestal computer desk (LH) with fitted top, box/box/file pedestal (locking), 42" corner unit, V cut modesty, two wire mgmt grommets in top 30"- 42" x 84" x 30"H (375 lbs)



945ECWS7242L_ _

Executive single pedestal computer desk (LH) with fitted top, box/box/file pedestal (locking), 42" corner unit, V cut modesty, two wire mgmt grommets in top 30"- 42" x 72" x 30"H (340 lbs)



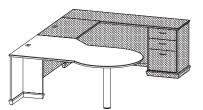
945ECWS7236L__

Executive single pedestal computer desk (LH), box/box/file pedestal (locking), 36" corner unit, V cut modesty, two wire mgmt grommets in top 30"- 42" x 72" x 30"H (283 lbs)



\$3879

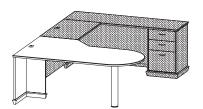
Executive single pedestal computer desk (LH), with fitted top, box/box/file pedestal (locking), 36" corner unit, V cut modesty, two wire mgmt grommets in top 24"- 36" x 66" x 30"H (260 lbs)



945ECWSP76L__

\$3350

P-Top computer desk (LH), 36" diameter end, with 4" pedestal leg, 42" corner unit, one wire mgmt grommet in top (right) 30"-42" x 76" x 30"H (330 lbs)



\$3023

Bullet top computer desk (LH), 30" diameter end, with 4" pedestal leg, 42" corner unit, one wire mgmt grommet in top (right) 30"-42" x 76" x 30"H (330 lbs)

		List Price
Computer Desk U Workstations -	Connecting Bridges	
	945WS42L _ Executive height corner bridge (LH), one computer grommet 24" x 42" x 30"H (95 lbs)	\$1617
	945WS36L _ Executive height corner bridge (LH), one computer grommet 24" x 36" x 30"H (80 lbs)	\$1602
Computer Desk U Workstations -	Single Dedectal Credenzas	
Computer Besk C workstations -	945DCSPR84FC Single pedestal file center credenza (RH), file center pedestal (locking), two box, one file drawer top, one lateral file drawer bottom, one wire mgmt grommet, 27"W kneespace	\$4262
	20" x 84" x 30"H (320 lbs) 945DCSPR84FC-24 - 24" x 84" x 30"H	\$4722
	945DCSPR72FC Single pedestal file center credenza (RH), file center pedestal (locking), two box, one file drawer top, one lateral file drawer bottom, one wire mgmt grommet, 15"W kneespace	\$3919
	20" x 72" x 30"H (260 lbs) 945DCSPR72FC-24 - 24" x 72" x 30"H	\$4344
	945DCSPR66FC Single pedestal file center credenza (RH), file center pedestal (locking), two box, one file drawer top, one lateral file drawer bottom, one wire mgmt grommet, 9"W kneespace	\$3722
	20" x 66" x 30"H (215 lbs) 945DCSPR66FC-24 - 24" x 66" x 30"H	\$4111
	945DCSPR84LF Single pedestal lateral file credenza (RH), two lateral file drawers (locking), legal or letter filing, one wire mgmt grommet in back panel, 27"W kneespace 20" x 84" x 30"H (320 lbs)	\$4157
	945DCSPR84LF-24 - 24" x 84" x 30"H	\$4617
	945DCSPR72LF Single pedestal lateral file credenza (RH), two lateral file drawers (locking), legal or letter filing, one wire mgmt grommet in back panel, 15"W kneespace 20" x 72" x 30"H (260 lbs)	\$3814
	945DCSPR72LF-24 - 24" x 72" x 30"H	\$4238
	945DCSPR66LF Single pedestal lateral file credenza (RH), two lateral file drawers (locking), legal or letter filing, one wire mgmt grommet in back panel, 9"W kneespace	\$3617
	20" x 66" x 30"H (215 lbs) 945DCSPR66LF-24 - 24" x 66" x 30"H	\$4006
	945DCSPR72 Single pedestal credenza (RH), box/box/file pedestal (locking), one wire mgmt grommet in back panel, 55"W kneespace	\$3671
	20" x 72" x 30"H (220 lbs) 945DCSPR72-24 - 24" x 72" x 30"H	\$4095
	945DCSPR66 Single pedestal credenza (RH), box/box/file pedestal (locking), one wire mgmt grommet in back panel, 49"W kneespace 20" x 66" x 30"H (205 lbs)	\$3493
	945DCSPR66-24 - 24" x 66" x 30"H	\$3882
	945DCSPR60 Single pedestal credenza (RH), box/box/file pedestal (locking), one wire mgmt grommet in back panel, 43"W kneespace 20" x 60" x 30"H (195 lbs)	\$3311
	945DCSPR60-24 - 24" x 60" x 30"H	\$3664

		List Price
U Configurations - Single Pedestal	Desks 945KSPR84 Executive single pedestal desk (RH) with arc conference top, box/box/file pedestal (locking), V cut modesty, 6" center overhang 42" x 84" x 30"H (350 lbs)	\$4618
	945KSPR72 Executive single pedestal desk (RH) with arc conference top, box/box/file pedestal (locking), V cut modesty, 6" center overhang 42" x 72" x 30"H (325 lbs)	\$4184
	945KSPR7236 Executive single pedestal desk (RH) with arc conference top, box/box/file pedestal (locking), V cut modesty, 6" center overhang 36" x 72" x 30"H (310 lbs)	\$4050
	945SPR84 Executive single pedestal desk (RH), box/box/file pedestal (locking), V cut modesty 42" x 84" x 30"H (350 lbs)	\$4275
	945SPR72 Executive single pedestal desk (RH), box/box/file pedestal (locking), V cut modesty 36" x 72" x 30"H (330 lbs)	\$3991
	945SPR7230 Executive single pedestal desk (RH), box/box/file pedestal (locking), V cut modesty 30" x 72" x 30"H (300 lbs)	\$3868
	945SPR6636 Executive single pedestal desk (RH), box/box/file pedestal (locking), V cut modesty 36" x 66" x 30"H (290 lbs)	\$3793
	945SPR66 Executive single pedestal desk (RH), box/box/file pedestal (locking), V cut modesty 30" x 66" x 30"H (275 lbs)	\$3643
	945SPR60 Executive single pedestal desk (RH) with fitted top, box/box/file pedestal (locking), V cut modesty 10"w pedestal accommodates side-to-side letter or legal filing only If freestanding option is ordered, pedestal will be letter width 30" x 60" x 30"H (250 lbs)	\$3530
	945WSP72R_ P-Top desk (RH), 42" diameter end, with 4" pedestal leg 36"-42" x 72" x 30"H (170 lbs)	\$3151
	945WSB7236R_ Bullet top desk (RH), 36" diameter end, with 4"pedestal leg 36" x 72" x 30"H (170 lbs)	\$2520

		List Price
U Configurations - Connecting Br	ridges	
	945WS54 _ Executive height bridge, one computer grommet 24" x 54" x 30"H (145 lbs)	\$1779
	945WS48 _ Executive height bridge, one computer grommet 24" x 48" x 30"H (110 lbs)	\$1636
	945WS42 _ Executive height bridge, one computer grommet 24" x 42" x 30"H (100 lbs)	\$1617
U Configurations - Single Pedesta	945DCSPL84FC Single pedestal file center credenza (LH), file center pedestal (locking), two box, one file drawer top, one lateral file drawer bottom, one wire mgmt grommet, 27"W kneespace	\$4262
	20" x 84" x 30"H (320 lbs) 945DCSPL84FC-24 - 24" x 84" x 30"H	\$4722
	945DCSPL72FC Single pedestal file center credenza (LH), file center pedestal (locking), two box, one file drawer top, one lateral file drawer bottom, one wire mgmt grommet, 15"W kneespace 20" x 72" x 30"H (260 lbs)	\$3919
	945DCSPL72FC-24 - 24" x 72" x 30"H	\$4344
	945DCSPL66FC Single pedestal file center credenza (LH), file center pedestal (locking), two box, one file drawer top, one lateral file drawer bottom, one wire mgmt grommet, 9"W kneespace 20" x 66" x 30"H (215 lbs)	\$3722
	945DCSPL66FC-24 - 24" x 66" x 30"H	\$4111
	945DCSPL84LF Single pedestal lateral file credenza (LH), two lateral file drawers (locking), legal or letter filing, one wire mgmt grommet in back panel, 27"W kneespace 20" x 84" x 30"H (320 lbs)	\$4157
	945DCSPL84LF-24 - 24" x 84" x 30"H	\$4617
	945DCSPL72LF Single pedestal lateral file credenza (LH), two lateral file drawers (locking), legal or letter filing, one wire mgmt grommet in back panel, 15"W kneespace 20" x 72" x 30"H (260 lbs)	\$3814
	945DCSPL72LF-24 - 24" x 72" x 30"H	\$4238
	945DCSPL66LF Single pedestal lateral file credenza (LH), two lateral file drawers (locking), legal or letter filing, one wire mgmt grommet in back panel, 9"W kneespace 20" x 66" x 30"H (215 lbs)	\$3617
	945DCSPL66LF-24 - 24" x 66" x 30"H	\$4006
	945DCSPL72 Single pedestal credenza (LH), box/box/file pedestal (locking), one wire mgmt grommet in back panel, 55"W kneespace	\$3671
	20" x 72" x 30"H (220 lbs) 945DCSPL72-24 - 24" x 72" x 30"H	\$4095
	945DCSPL66 Single pedestal credenza (LH), box/box/file pedestal (locking), one wire mgmt grommet in back panel, 49"W kneespace 20" x 66" x 30"H (205 lbs)	\$3493
	945DCSPL66-24 - 24" x 66" x 30"H	\$3882
	945DCSPL60 Single pedestal credenza (LH), box/box/file pedestal (locking), one wire mgmt grommet in back panel, 43"W kneespace 20" x 60" x 30"H (195 lbs)	\$3311
	945DCSPL60-24 - 24" x 60" x 30"H	\$3664

		List Price
U Configurations - Single Pedesta	945KSPL84	\$4618
	Executive single pedestal desk (LH) with arc conference top, box/box/file pedestal (locking), V cut modesty, 6" center overhang 42" x 84" x 30"H (350 lbs)	
	945KSPL72 Executive single pedestal desk (LH) with arc conference top, box/box/file pedestal (locking), V cut modesty, 6" center overhang 42" x 72" x 30"H (325 lbs)	\$4184
	945KSPL7236 Executive single pedestal desk (LH) with arc conference top, box/box/file pedestal (locking), V cut modesty, 6" center overhang 36" x 72" x 30"H (310 lbs)	\$4050
	945SPL84 Executive single pedestal desk (LH), box/box/file pedestal (locking), V cut modesty 42" x 84" x 30"H (350 lbs)	\$4275
	945SPL72 Executive single pedestal desk (LH), box/box/file pedestal (locking), V cut modesty 36" x 72" x 30"H (330 lbs)	\$3991
	945SPL7230 Executive single pedestal desk (LH), box/box/file pedestal (locking), V cut modesty 30" x 72" x 30"H (300 lbs)	\$3868
	945SPL6636 Executive single pedestal desk (LH), box/box/file pedestal (locking), V cut modesty 36" x 66" x 30"H (290 lbs)	\$3793
	945SPL66 Executive single pedestal desk (LH), box/box/file pedestal (locking), V cut modesty 30" x 66" x 30"H (275 lbs)	\$3643
	945SPL60 Executive single pedestal desk (LH) with fitted top, box/box/file pedestal (locking), V cut modesty 10"w pedestal accommodates side-to-side letter or legal filing only If freestanding option is ordered, pedestal will be letter width 30" x 60" x 30"H (250 lbs)	\$3530
	945WSP72L_ P-Top desk (LH), 42" diameter end, with 4" pedestal leg 36"-42" x 72" x 30"H (170 lbs)	\$3151
	945WSB7236L_ Bullet top desk (LH), 36" diameter end, with 4"pedestal leg 36" x 72" x 30"H (170 lbs)	\$2520

		List Price
U Configurations - Connecting	Bridges	
	945WS54 _ Executive height bridge, one computer grommet 24" x 54" x 30"H (145 lbs)	\$1779
	945WS48 _ Executive height bridge, one computer grommet 24" x 48" x 30"H (110 lbs)	\$1636
	945WS42 _ Executive height bridge, one computer grommet 24" x 42" x 30"H (100 lbs)	\$1617
U Configurations - Single Pedes	945DCSPR84FC Single pedestal file center credenza (RH), file center pedestal (locking), two box, one file drawer top, one lateral file drawer bottom, one wire mgmt grommet, 27"W kneespace	\$4262
	20" x 84" x 30"H (320 lbs) 945DCSPR84FC-24 - 24" x 84" x 30"H	\$4722
	945DCSPR72FC Single pedestal file center credenza (RH), file center pedestal (locking), two box, one file drawer top, one lateral file drawer bottom, one wire mgmt grommet, 15"W kneespace 20" x 72" x 30"H (260 lbs)	\$3919
	945DCSPR72FC-24 - 24" x 72" x 30"H	\$4344
	945DCSPR66FC Single pedestal file center credenza (RH), file center pedestal (locking), two box, one file drawer top, one lateral file drawer bottom, one wire mgmt grommet, 9"W kneespace 20" x 66" x 30"H (215 lbs)	\$3722
	945DCSPR66FC-24 - 24" x 66" x 30"H	\$4111
	945DCSPR84LF Single pedestal lateral file credenza (RH), two lateral file drawers (locking), legal or letter filing, one wire mgmt grommet in back panel, 27"W kneespace 20" x 84" x 30"H (320 lbs)	\$4157
	945DCSPR84LF-24 - 24" x 84" x 30"H	\$4617
	945DCSPR72LF Single pedestal lateral file credenza (RH), two lateral file drawers (locking), legal or letter filing, one wire mgmt grommet in back panel, 15"W kneespace 20" x 72" x 30"H (260 lbs)	\$3814
	945DCSPR72LF-24 - 24" x 72" x 30"H	\$4238
	945DCSPR66LF Single pedestal lateral file credenza (RH), two lateral file drawers (locking), legal or letter filing, one wire mgmt grommet in back panel, 9"W kneespace 20" x 66" x 30"H (215 lbs)	\$3617
	945DCSPR66LF-24 - 24" x 66" x 30"H	\$4006
	945DCSPR72 Single pedestal credenza (RH), box/box/file pedestal (locking), one wire mgmt grommet in back panel, 55"W kneespace	\$3671
	20" x 72" x 30"H (220 lbs) 945DCSPR72-24 - 24" x 72" x 30"H	\$4095
	945DCSPR66 Single pedestal credenza (RH), box/box/file pedestal (locking), one wire mgmt grommet in back panel, 49"W kneespace 20" x 66" x 30"H (205 lbs)	\$3493
	945DCSPR66-24 - 24" x 66" x 30"H	\$3882
	945DCSPR60 Single pedestal credenza (RH), box/box/file pedestal (locking), one wire mgmt grommet in back panel, 43"W kneespace	\$3311
	20" x 60" x 30"H (195 lbs) 945DCSPR60-24 - 24" x 60" x 30"H	\$3664

		List Price
Corner Configurations - Conne	945CWS42 _ Corner unit - 42", one computer grommet 42" x 42" x 30"H (160 lbs)	\$2567
	945CWS36 _ Corner unit - 36", one computer grommet 36" x 36" x 30"H (150 lbs)	\$2121
Corner Configurations - Conne	ecting Units	
	945ERR60FCCU Executive height file center return (RH), file center pedestal (locking), two box, one file drawer top, one lateral file drawer bottom, one wire mgmt grommet, 26 7/8"W kneespace 24" x 60" x 30"H (195 lbs)	\$3164
	945ERR54FCCU Executive height file center return (RH), file center pedestal (locking), two box, one file drawer top, one lateral file drawer bottom, one wire mgmt grommet, 20 7/8"W kneespace 24" x 54" x 30"H (180 lbs)	\$3030
	945ERR60LFCU Executive height lateral file return (RH), two lateral file drawers (locking), one wire mgmt grommet, 26 7/8"W kneespace 24" x 60" x 30"H (195 lbs)	\$3059
	945ERR54LFCU Executive height lateral file return (RH), two lateral file drawers (locking), one wire mgmt grommet, 20 7/8"W kneespace 24" x 54" x 30"H (180 lbs)	\$2925
	945ERR72CU Executive height computer return (RH), box/box/file pedestal (locking), 1/2 support panel on connection end, one wire mgmt grommet, 52 1/8"W kneespace 24" x 72" x 30"H (225 lbs)	\$2979
	945ERR48CU Executive height computer return (RH), box/box/file pedestal (locking), one wire mgmt grommet, 28 1/8"W kneespace 24" x 48" x 30"H (150 lbs)	\$2578
	945ERR42CU_ Executive height computer return (RH), box/box/file pedestal (locking), one wire mgmt grommet, 22 1/8"W kneespace 24" x 42" x 30"H (150 lbs)	\$2486
	945ERR36CU	\$2352

Executive height computer return (RH), box/box/file pedestal (locking),

		List Pric
Corner Configurations - Conf	945CWS42 _ Corner unit - 42", one computer grommet 42" x 42" x 30"H (160 lbs)	\$2567
	945CWS36 _ Corner unit - 36", one computer grommet 36" x 36" x 30"H (150 lbs)	\$2121
Corner Configurations - Conr	necting Units	
	945ERL60FCCU Executive height file center return (LH), file center pedestal (locking), two box, one file drawer top, one lateral file drawer bottom, one wire mgmt grommet, 26 7/8"W kneespace 24" x 60" x 30"H (195 lbs)	\$3164
	945ERL54FCCU Executive height file center return (LH), file center pedestal (locking), two box, one file drawer top, one lateral file drawer bottom, one wire mgmt grommet, 20 7/8"W kneespace 24" x 54" x 30"H (180 lbs)	\$3030
	945ERL60LFCU Executive height lateral file return (LH), two lateral file drawers (locking), one wire mgmt grommet, 26 7/8"W kneespace 24" x 60" x 30"H (195 lbs)	\$3059
	945ERL54LFCU Executive height lateral file return (LH), two lateral file drawers (locking), one wire mgmt grommet, 20 7/8"W kneespace 24" x 54" x 30"H (180 lbs)	\$2925
	945ERL72CU Executive height computer return (LH), box/box/file pedestal (locking), 1/2 support panel on connection end, one wire mgmt grommet, 52 1/8"W kneespace 24" x 72" x 30"H (225 lbs)	\$2979
	945ERI48CU Executive height computer return (LH), box/box/file pedestal (locking), one wire mgmt grommet, 28 1/8"W kneespace 24" x 48" x 30"H (150 lbs)	\$2578
	945ERL42CU Executive height computer return (LH), box/box/file pedestal (locking), one wire mgmt grommet, 22 1/8"W kneespace 24" x 42" x 30"H (150 lbs)	\$2486
	945ERL36CU	\$2352

Executive height computer return (LH), box/box/file pedestal (locking),

one wire mgmt grommet, 16 1/8"W kneespace

24" x 36" x 30"H (120 lbs)

List Price Overhead Storage Units 945HC84__ \$5111 Overhead storage unit with hinged wood doors, two storage areas behind four hinged doors (non-locking), two wire mgmt access grommets in center back panel 20 1/2" clearance between apron rail & worksurface 17" x 84" x 39"H (250 lbs) Optional Open Storage - no doors (ND) - no price upcharge Optional Metallic Frosted Plexiglass doors (MFPD) - add \$814 list Optional Clear Glass doors (CGD) - add \$579 list 945HC78_ \$4618 Overhead storage unit with hinged wood doors, two storage areas behind four hinged doors (non-locking), two wire mgmt access grommets in center back panel 20 1/2" clearance between apron rail & worksurface 17" x 78" x 39"H (230 lbs) Optional Open Storage - no doors (ND) - no price upcharge Optional Metallic Frosted Plexiglass doors (MFPD) - add \$814 list Optional Clear Glass doors (CGD) - add \$579 list \$4175 Overhead storage unit with hinged wood doors, two storage areas behind four hinged doors (non-locking), two wire mgmt access grommets in center back panel 20 1/2" clearance between apron rail & worksurface 17" x 72" x 39"H (220 lbs) Optional Open Storage - no doors (ND) - no price upcharge Optional Metallic Frosted Plexiglass doors (MFPD) - add \$814 list Optional Clear Glass doors (CGD) - add \$579 list 945HC66_ \$3879 Overhead storage unit with hinged wood doors, two storage areas behind four hinged doors (non-locking), two wire mgmt access grommets in center back panel 20 1/2" clearance between apron rail & worksurface 17" x 66" x 39"H (205 lbs) Optional Open Storage - no doors (ND) - no price upcharge Optional Metallic Frosted Plexiglass doors (MFPD) - add \$814 list Optional Clear Glass doors (CGD) - add \$579 list 945HC60__ \$3729 Overhead storage unit with hinged wood doors, two storage areas behind four hinged doors (non-locking), two wire mgmt access grommets in center back panel 20 1/2" clearance between apron rail & worksurface 17" x 60" x 39"H (200 lbs) Optional Open Storage - no doors (ND) - no price upcharge Optional Metallic Frosted Plexiglass doors (MFPD) - add \$814 list Optional Clear Glass doors (CGD) - add \$579 list 945HC48__ \$3504 Overhead storage unit with hinged wood doors, one storage area behind two hinged doors (non-locking), two wire mgmt access grommets in center back panel 20 1/2" clearance between apron rail & worksurface 17" x 48" x 39"H (146 lbs) Optional Open Storage - no doors (ND) - no price upcharge Optional Metallic Frosted Plexiglass doors (MFPD) - add \$408 list Optional Clear Glass doors (CGD) - add \$291 list 945HC42 \$3327 Overhead storage unit with hinged wood doors, one storage area behind two hinged doors (non-locking), two wire mgmt access grommets in center back panel 20 1/2" clearance between apron rail & worksurface

28

Optional Open Storage - no doors (ND) - no price upcharge Optional Metallic Frosted Plexiglass doors (MFPD) - add \$408 list

Optional Clear Glass doors (CGD) - add \$291 list

17" x 42" x 39"H (130 lbs)

List Price

Overhead Storage Units

\$5914 945HO84

Overhead storage unit with hinged glass doors (non-locking), three storage areas, two adjustable shelves in outer sections, upper center section storage, two wire mgmt access grommets in center back panel 20 1/2" clearance between apron rail & worksurface

17" x 84" x 39"H (250 lbs)

Optional Open Storage - no doors (ND) - no price upcharge

Optional Wood doors (WHD) - add \$367 list

Optional Metallic Frosted Plexiglass doors (MFPD) - add \$926 list

\$5707

Overhead storage unit with hinged glass doors (non-locking), three storage areas, two adjustable shelves in outer sections, upper center section storage, two wire mgmt access grommets in center back panel

20 1/2" clearance between apron rail & worksurface

17" x 78" x 39"H (230 lbs)

Optional Open Storage - no doors (ND) - no price upcharge

Optional Wood doors (WHD) - add \$349 list

Optional Metallic Frosted Plexiglass doors (MFPD) - add \$926 list



\$5501 945HO72

Overhead storage unit with hinged glass doors (non-locking), three storage areas, two adjustable shelves in outer sections, upper center section storage, two wire mgmt access grommets in center back panel

20 1/2" clearance between apron rail & worksurface

17" x 72" x 39"H (215 lbs)

Optional Open Storage - no doors (ND) - no price upcharge

Optional Wood doors (WHD) - add \$331 list

Optional Metallic Frosted Plexiglass doors (MFPD) - add \$926 list

945HO66_ \$5290

Overhead storage unit with hinged glass doors (non-locking), three storage areas, two adjustable shelves in outer sections, upper center section storage, two wire mgmt access grommets in center back panel

20 1/2" clearance between apron rail & worksurface

17" x 66" x 39"H (200 lbs)

Optional Open Storage - no doors (ND) - no price upcharge

Optional Wood doors (WHD) - add \$312 list

Optional Metallic Frosted Plexiglass doors (MFPD) - add \$926 list

945HO60 \$5083

Overhead storage unit with hinged glass doors (non-locking), three storage areas, two adjustable shelves in outer sections, upper center section storage, two wire mgmt access grommets in center back panel

20 1/2" clearance between apron rail & worksurface

17" x 60" x 39"H (185 lbs)

Optional Open Storage - no doors (ND) - no price upcharge

Optional Wood doors (WHD) - add \$296 list

Optional Metallic Frosted Plexiglass doors (MFPD) - add \$799 list

List Price

Overhead Storage Units

945HS84_ (specify left or right storage riser)

\$5285

Overhead storage unit with hinged glass doors (non-locking), three storage areas, two adjustable shelves in outer section, upper section storage, two wire mgmt access grommets in center back panel

20 1/2" clearance between apron rail & worksurface

17" x 84" x 39"H (250 lbs)

Optional Open Storage - no doors (ND) - no price upcharge

Optional Wood doors (WHD) - add \$307 list

Optional Metallic Frosted Plexiglass doors (MFPD) - add \$814 list

945HS78_ (specify left or right storage riser)

\$5078

Overhead storage unit with hinged glass doors (non-locking), three storage areas, two adjustable shelves in outer section, upper section storage, two wire mgmt access grommets in center back panel

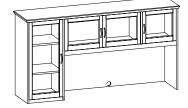
20 1/2" clearance between apron rail & worksurface

17" x 78" x 39"H (230 lbs)

Optional Open Storage - no doors (ND) - no price upcharge

Optional Wood doors (WHD) - add \$296 list

Optional Metallic Frosted Plexiglass doors (MFPD) - add \$814 list



945HS72_ (specify left or right storage riser)

\$4871

Overhead storage unit with hinged glass doors (non-locking), three storage areas, two adjustable shelves in outer section, upper section storage, two wire

mgmt access grommets in center back panel

20 1/2" clearance between apron rail & worksurface

17" x 72" x 39"H (215 lbs)

Optional Open Storage - no doors (ND) - no price upcharge

Optional Wood doors (WHD) - add \$283 list

Optional Metallic Frosted Plexiglass doors (MFPD) - add \$814 list

945HS66_ (specify left or right storage riser)

\$4665

Overhead storage unit with hinged glass doors (non-locking), three storage areas, two adjustable shelves in outer section, upper section storage, two wire mgmt access grommets in center back panel

20 1/2" clearance between apron rail & worksurface

17" x 66" x 39"H (200 lbs)

Optional Open Storage - no doors (ND) - no price upcharge

Optional Wood doors (WHD) - add \$272 list

Optional Metallic Frosted Plexiglass doors (MFPD) - add \$814 list



945HS60_ (specify left or right storage riser)

\$4458

Overhead storage unit with hinged glass doors (non-locking), two storage areas, two adjustable shelves in outer section, upper section storage, two wire mgmt access grommets in center back panel

20 1/2" clearance between apron rail & worksurface

17" x 60" x 39"H (185 lbs)

Optional Open Storage - no doors (ND) - no price upcharge

Optional Wood doors (WHD) - add \$260 list

Optional Metallic Frosted Plexiglass doors (MFPD) - add \$720 list

List Price

Overhead Storage Units

945OSU-84_ \$5303

Storage hutch with four glass doors (non-locking), two storage areas behind four hinged doors

17" x 84" x 39"H (265 lbs)

Optional Open Storage - no doors (ND) - no price upcharge

Optional Wood doors (WHD) - add \$367 list

Optional Metallic Frosted Plexiglass doors (MFPD) - add \$926 list

945OSU-72_ \$4548

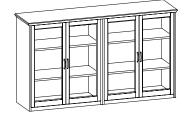
Storage hutch with four glass doors (non-locking), two storage areas behind four hinged doors

17" x 72" x 39"H (230 lbs)

Optional Open Storage - no doors (ND) - no price upcharge

Optional Wood doors (WHD) - add \$349 list

Optional Metallic Frosted Plexiglass doors (MFPD) - add \$926 list



945OSU-66_ \$4168

Storage hutch with four glass doors (non-locking), two storage areas behind four hinged doors

17" x 66" x 39"H (215 lbs)

Optional Open Storage - no doors (ND) - no price upcharge

Optional Wood doors (WHD) - add \$331 list

Optional Metallic Frosted Plexiglass doors (MFPD) - add \$926 list

945OSU-60_ \$3788

Storage hutch with four glass doors (non-locking), two storage areas behind four hinged doors

17" x 60" x 39"H (200 lbs)

Optional Open Storage - no doors (ND) - no price upcharge

Optional Wood doors (WHD) - add \$312 list

Optional Metallic Frosted Plexiglass doors (MFPD) - add \$926 list



945OSU-33_ \$2085

Storage hutch with two glass doors (non-locking), one storage area behind two hinged doors

17" x 33" x 39"H (140 lbs)

Optional Open Storage - no doors (ND) - no price upcharge

Optional Wood doors (WHD) - add \$260 list

Optional Metallic Frosted Plexiglass doors (MFPD) - add \$720 list

			List Pri
ookcases			
TIT		945BC72 Open bookcase with three adjustable shelves, one fixed middle shelf and one fixed bottom shelf, finished back 15-1/4" x 37-3/4" x 72"H (180 lbs)	\$3438
		945BC60 Open bookcase with three adjustable shelves, one fixed middle shelf and one fixed bottom shelf, finished back 15-1/4" x 37-3/4" x 60"H (160 lbs)	\$3123
		945BC48 Open bookcase with two adjustable shelves, one fixed middle shelf and one fixed bottom shelf, finished back 15-1/4" x 37-3/4" x 48"H (100 lbs)	\$2354
		945BC30 Open bookcase with one adjustable shelf and one fixed bottom shelf, finished back 15-1/4" x 37-3/4" x 30"H (86 lbs)	\$1574
		945BCO39_ Stacking bookcase, two adjustable shelves, finished back 15" x 32" x 39"H (70 lbs)	\$1908
		945CRT36_ Computer table, 10" deep storage shelf, one wire mgmt grommet in top and back panel 24" x 36" x 30"H (94 lbs) Optional with casters (C) add \$150 list Optional with one adjustable 10" deep storage shelf (ASF) add \$177 list	\$1740
		945CRT48_ Computer table, 10" deep storage shelf, one wire mgmt grommet in top and back panel 24" x 48" x 29"H (135 lbs) Optional with casters (C) add \$150 list Optional with one adjustable 10" deep storage shelf (ASF) add \$207 list	\$1940
		945CRT60EU_ Computertablewithheightadjustableergounitinstalled controllerwithmemorysettings, onewiremanagementgrommetintopandbackpanel 30"x60"x30"-48"H(265lbs)	\$8533
	$\overline{}$	945DCSPL48FS (shown) Single pedestal freestanding credenza (LH), box/box/file pedestal (locking), one wire mgmt grommet in back panel, 30"W kneespace 20" x 48" x 30"H (160 lbs)	\$3133
		945DCSPL48FS-24 - 24" x 48" x 30"H 945DCSPR48FS Single pedestal freestanding credenza (RH), box/box/file pedestal (locking), one wire mgmt grommet in back panel, 30"W kneespace	\$3471 \$3133
		20" x 48" x 30"H (160 lbs) 945DCSPR48FS-24 - 24" x 48" x 30"H	\$3471

Accessories		
	945PSA Portable work organizer, with three paper trays 14" x 12" x 20"H (20 lbs)	\$618
	AKPW Articulating keyboard - leverless, 5" height adjustment, 25 degree tilt - 360 degree swivel, wooden keyboard tray - specify finish 11 1/4" x 21 1/2" x 2 3/4"H (25 lbs)	\$507
	AKP Articulating keyboard - leverless, with non- haned mouse pad, 5" height adjustment, 25 degree tilt - 360 degree swivel, black molded keyboard tray 11" x 21 1/2" x 2 3/4"H (21 lbs)	\$362
	KD Pull-out keyboard - leverless, black molded keyboard tray 10 5/8" x 21 1/2" x 3 5/8"H (15 lbs)	\$165
	LH Wire mgmt channel, 22" length - set of four, double sided velcro attachment 4 lbs	\$90
	TB77 Fabric tackboard (COM, Grade A, Grade B), 3/4" x 77" x 15 1/2"H (20 lbs)	\$50 7
	TB71 Fabric tackboard (COM, Grade A, Grade B), 3/4" x 71" x 15 1/2"H (18 lbs)	\$480
	TB65 Fabric tackboard (COM, Grade A, Grade B), 3/4" x 65" x 15 1/2"H (16 lbs)	\$429
	TB59 Fabric tackboard (COM, Grade A, Grade B), 3/4" x 59" x 15 1/2"H (14 lbs)	\$414
	TB53 Fabric tackboard (COM, Grade A, Grade B), 3/4" x 53" x 15 1/2"H (12 lbs)	\$366
	TB41 Fabric tackboard (COM, Grade A, Grade B), 3/4" x 41" x 15 1/2"H (11 lbs)	\$292
	TB35 Fabric tackboard (COM, Grade A, Grade B), 3/4" x 35" x 15 1/2"H (10 lbs)	\$250
	TL48 Task light (UL approved), 6" x 48" x 1 1/2"H (15 lbs)	\$231
	TL24 Task light (UL approved), 6" x 24" x 1 1/2"H (10 lbs)	\$199

List Price